


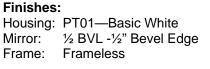
SPECIFICATION SHEET

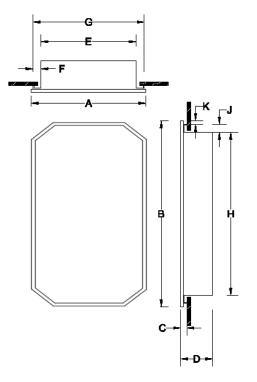
Mirage Medicine Cabinet



FEATURES/TYPICAL SPECIFICATIONS

- Recess Mount Installation
 - Wall Opening/Rough-in Dimensions 14" x 24" x 31/2"
- One piece drawn steel housing (HY/ST)
 - 26 gauge steel with white, heat cured, acrylic paint finish meless mirror door
- Frameless mirror door
 - 5/32" thick float glass octagon mirror door front with 1/2" beveled edges (1/2 BVL)
 - 24 gauge steel door back with white, heat cured, acrylic paint finish
- 16" piano hinge welded to the door and mechanically fastened to the cabinet body (HG01) (1 typical)
- Magnetic catch in cabinet body flange aligns to stainless steel striker plate on the door (1 typical)
- Reversible for left-hand or right-hand door swing
- 26 gauge galvanized steel shelves with white, heat cured, enamel paint finish, adjustable (ADJ) (2 typical)
- Includes installation hardware
- Pallet Quantity = 24 units





			Dimensions In Inches								
Model #	Description	Α	В	С	D	Е	F	G	н	J	к
1456	MEDCAB 1DR 17X32 FMLS HY/ST	17¼	32	1½	4½	13½	1	15½	23½	1	3¼

REFERENCE	QTY.	REMARKS	Project		
			Location		
			Architect		
			Engineer		
			Contractor		
			Submitted by	Date	

* All models and material specifications are subject to change or withdrawal without notice.