Bi-Parting (Double Door) Set

The CL400 Bi-Parting set is suitable for use where two doors meet in the middle. Passage, Privacy and Key Locking configurations are available.

The positive hold close action brings the doors together smoothly, and holds them together until ready to open.

Note: Privacy and Key Locking configurations are not suitable as a high security option when used in a Bi-Parting door setup.

Design Features & Options

Options include Passage, Privacy and Key Locking.

Bi-Parting hardware

matches other

range.

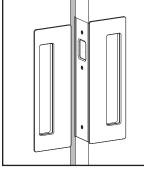
hardware in the

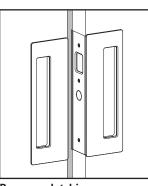
- Doors slide flush back into the pocket.
- Available in a range of finishes.

Emergency/Snib option. Satin Nickel finish.

- Suits doors from 1-3/8" to 2-1/4" thick.
- Moving parts sit flush until the door closes to minimize wear.

Configurations



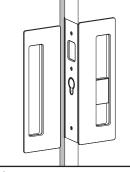


Passage - non latching

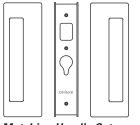
Passage - latching

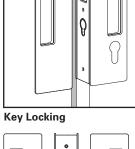
Selection Procedure

Select the functionality and finish required from the table below to choose your Bi-Parting Pack. A matching handle set will automatically be supplied to suit your selection.



Privacy







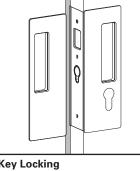
Matching Handle Set - Passage / Privacy

Matching Handle Set - Key Locking

Function	Door thickness	Finish	Handing Configuration
Bi-Parting Passage Bi-Parting Passage	1-3/8" to 1-9/16" 1-5/8" to 1-3/4"	Satin Chrome Matte Chrome	Bi-Parting Privacy Snib One Side and Key One Side handles are supplied with the Snib or Key on the right hand side only.
(Latching)	1-13/16" to 2"	Bright Chrome	Snib both sides Snib one side
Bi-Parting Privacy	2-1/16" to 2-1/4"	Satin Nickel	Snib/Emergency
Bi-Parting Key		Oil Rubbed Bronze	Key both sides
		Special Order	Key one side

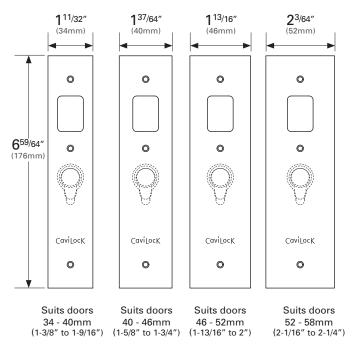
CL400 Magnetic





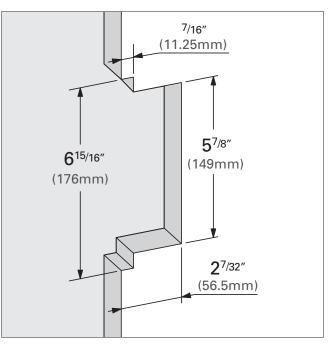
Face Plate

Four different face plate widths are available, to suit doors from 1-3/8" to 2-1/4" thick.



Door Cutout

The CL400 requires a simple door cut out. Complete instructions and templates are supplied with every handle.



Finish Options

All CL400 configurations are available in a range of finishes. Custom finishes are available by special order.











Satin Chrome

Matte Chrome

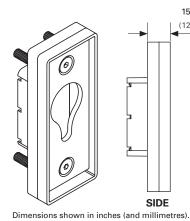
Satin Nickel

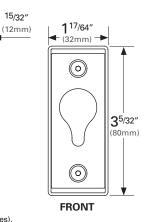
Oil Rubbed Bronze

Striker

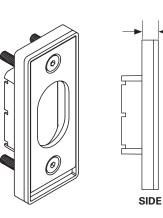
Depending on the configuration of the handle, the striker supplied is designed to either sit flush with the face of the closing jamb or recessed into the closing jamb. Striker cutout template and instructions are supplied with your handle and cover installation into a flush or recessed closing jamb.

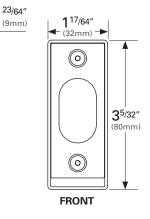
Recessed striker - Privacy/Key Locking handles





Flush striker - Passage handles





7