4C Std Horizontal Mailboxes - cont. on pgs 14-19



4C STANDARD HORIZONTAL MAILBOXES FRONT OR REAR LOADING

Made of heavy duty aluminum and stainless steel hardware, Salsbury 3700 series 4C standard horizontal mailboxes and parcel lockers are U.S.P.S. approved and are available with standard MB1 mailbox doors (13-1/4" W x 3-1/4" H) and larger MB2 and MB3 mailbox doors - see door sizes on page 19. All pre-numbered mailbox doors include a heavy duty cam lock with a dust/rain shield and three (3) keys. 4C standard horizontal mailbox units include factory installed 3/4" W x 1/4" D trim and are available in configurations that are one door wide (single column) and two (2) doors wide (double column). The Salsbury maximum height 3716D-20 units have two (2) fully integrated 15-1/2" high parcel lockers and twenty (20) standard MB1 mailbox doors and meet the U.S.P.S. 4C requirement of a minimum of one parcel locker for every ten (10) tenant compartments. Many other standard units in three (3) to fifteen (15) equivalent standard MB1 mailbox door heights are also available. Fully integrated and stand-alone parcel lockers are available in five (5) equivalent standard MB1 mailbox door heights (PL5 - 17-1/4" high) and six (6) equivalent standard MB1 mailbox door heights (PL6 - 20-3/4" high). A compartment equivalent to two (2) standard MB1 mailbox door heights is used for outgoing mail collection and is labeled "Outgoing Mail". The outgoing mail compartment includes a weather protection hood and a 10-3/4" W x 3/4" H mail slot. Designed for indoor or outdoor use, 4C standard horizontal mailboxes feature a durable powder coated finish available in four (4) contemporary colors.

4C STANDARD HORIZONTAL MAILBOXES - FRONT OR REAR LOADING - U.S.P.S. APPROVED

MODEL DESCRIPTION UNIT SIZE - FL and RL (includes trim) WEIGHT MAXIMUM HEIGHT UNITS - 56-3/4" H (maximum allowable height) 3716D-20 ^{1,2,3} 20 MB1 Doors and 2 Parcel Lockers (15-1/2" H) 31-1/8" W x 56-3/4" H x 17" D 170 lbs. \$1,465.00

3716S-09 1,2,3	9 MB1 Doors and one Parcel Locker (15-1/2" H)	16-3/8"W x 56-3/4"H x 17"D	85 lbs.	\$720.00
3716D-09 ^{1,2,3}	7 MB2 Doors, 2 MB3 Doors, 2 Parcel Lockers (15-1/2" H)	31-1/8" W x 56-3/4" H x 17" D	160 lbs.	\$1,180.00

15 DOOR HIGH UNITS - 55" H (equivalent to 15 standard mailbox doors (MB1) high)

3715D-18 ^{1,2,3}	18 MB1 Doors and 2 Parcel Lockers (PL5)	31-1/8"W x 55"H x 17"D	160 lbs. \$1,405.00
3715D-16 ^{1,2,3}	16 MB1 Doors and 2 Parcel Lockers (PL6)	31-1/8"W x 55"H x 17"D	160 lbs. \$1,355.00
3715S-08 ^{1,2,3}	8 MB1 Doors and one Parcel Locker (PL5)	16-3/8"W x 55"H x 17"D	80 lbs. \$690.00
3715S-07 ^{1,2,3}	7 MB1 Doors and one Parcel Locker (PL6)	16-3/8"W x 55"H x 17"D	80 lbs. \$665.00
3715D-09 ^{1,2,3}	9 MB2 Doors and 2 Parcel Lockers (PL5)	31-1/8"W x 55"H x 17"D	150 lbs. \$1,180.00

14 DOOR HIGH UNITS - 51-1/2" H (equivalent to 14 standard mailbox doors (MB1) high)

3714D-16 ^{1,2,3}	16 MB1 Doors and 2 Parcel Lockers (PL5)	31-1/8" W x 51-1/2" H x 17" D 155 lbs. \$1,25	95.00
3714D-15 ^{1,2,3}	15 MB1 Doors and 2 Parcel Lockers (PL5, PL6)	31-1/8" W x 51-1/2" H x 17" D 155 lbs. \$1,22	70.00
3714S-03 ^{1,2,3}	3 MB2 Doors and one Parcel Locker (PL6)	16-3/8" W x 51-1/2" H x 17" D 75 lbs. \$53	35.00
3714S-2P 1,2,3	Stand-alone Parcel Lockers 2 (PL6)	16-3/8" W x 51-1/2" H x 17" D 75 lbs. \$42	75.00
3714D-07 1,2,3	7 MB2 Doors and 2 Parcel Lockers (PL6)	31-1/8" W x 51-1/2" H x 17" D 145 lbs. \$1,02	70.00

13 DOOR HIGH UNITS - 48" H (equivalent to 13 standard mailbox doors (MB1) high)

3713D-14 ^{1,2,3}	14 MB1 Doors and 2 Parcel Lockers (PL5)	31-1/8"W x 48"H x 17"D	150 lbs. \$1,185.00
3713D-13 ^{1,2,3}	13 MB1 Doors and 2 Parcel Lockers (PL5, PL6)	31-1/8"W x 48"H x 17"D	150 lbs. \$1,160.00
3713S-06 1,2,3	6 MB1 Doors and one Parcel Locker (PL5)	16-3/8"W x 48"H x 17"D	75 lbs. \$580.00
3713S-05 ^{1,2,3}	5 MB1 Doors and one Parcel Locker (PL6)	16-3/8"W x 48"H x 17"D	75 lbs. \$555.00
3713D-07 ^{1,2,3}	7 MB2 Doors and 2 Parcel Lockers (PL5)	31-1/8"W x 48"H x 17"D	140 lbs. \$1,010.00


Volume Discount Pricing Available On-Line!



Phone 1.800.MAILBOX

mailboxes.com

Fax 1.800.624.5299



PRICE

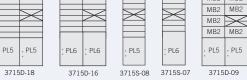
MB2 MB2 MB2 MB2 MB2 MB2 MB3 MB3 ΡL PL

3716S-09

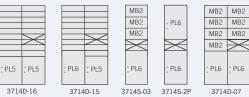
3716D-09 MB2 MB2 MB2

MB2

PL



14 DOOR HIGH UNITS - 51-1/2" H



13 DOOR HIGH UNITS - 48" H



Note: 3700 series 4C standard horizontal mailboxes and parcel lockers have been U.S.P.S. approved and meet the specifications of USPS-STD-4C. These units are required for new construction and major renovations.



COMMERCIAL MAILBOXES

RESIDENTIAL MAILBOXES

CUSTOM SIGNAGE

PL5

PL6

PL5

PL5

3710S-2F



3716D-20 Front Loading - 20 MB1 Doors and 2 Parcel Lockers



Front Loading - 9 MB1 Doors and one Parcel Locker

sandstone



2

Front Loading - 7 MB2 Doors, 2 MB3 Doors and 2 Parcel Lockers

4C STANDARD HORIZONTAL MAILBOXES - FRONT OR REAR LOADING - U.S.P.S. APPROVED MODEL DESCRIPTION UNIT SIZE - FL and RL (includes trim) WEIGHT PRICE 12 DOOR HIGH UNITS - 44-1/2" H (equivalent to 12 standard mailbox doors (MB1) high) 3712D-12 1,2,3 12 MB1 Doors and 2 Parcel Lockers (PL5) 31-1/8" W x 44-1/2" H x 17" D 145 lbs. \$1,075.00 3712D-11 ^{1,2,3} 11 MB1 Doors and 2 Parcel Lockers (PL5, PL6) 31-1/8" W x 44-1/2" H x 17" D 145 lbs. \$1,050.00 3712S-02 1,2,3 2 MB2 Doors and one Parcel Locker (PL6) 16-3/8" W x 44-1/2" H x 17" D 70 lbs. \$450.00 3712S-2P 1,2,3 Stand-alone Parcel Lockers 2 (PL6) 16-3/8" W x 44-1/2" H x 17" D 70 lbs. \$390.00 11 DOOR HIGH UNITS - 41" H (equivalent to 11 standard mailbox doors (MB1) high) 3711D-20 1,2,3 20 MB1 Doors - no Parcel Lockers 31-1/8" W x 41" H x 17" D 145 lbs \$1,185.00 3711D-09^{1,2,3} 9 MB1 Doors and 2 Parcel Lockers (PL5, PL6) 31-1/8" W x 41" H x 17" D 130 lbs. \$940.00 3711S-09 1,2,3 9 MB1 Doors - no Parcel Lockers 16-3/8" W x 41" H x 17" D 75 lbs. \$580.00

3711S-2P 1,2,3	Stand-alone Parcel Lockers (PL5, PL6)	16-3/8"W x 41"H x 17"D	65 lbs.	\$360.00
10 DOOR HIGH	I UNITS - 37-1/2" H (equivalent to 10 sta	indard mailbox doors (MB1) high)		
3710D-18 ^{1,2,3}	18 MB1 Doors - no Parcel Lockers	31-1/8" W x 37-1/2" H x 17" D	135 lbs.	\$1,075.00
3710D-08 1,2,3	8 MB1 Doors and 2 Parcel Lockers (PL5)	31-1/8" W x 37-1/2" H x 17" D	125 lbs.	\$855.00
3710S-08 1,2,3	8 MB1 Doors - no Parcel Lockers	16-3/8"W x 37-1/2"H x 17"D	75 lbs.	\$525.00

-08 1,2,3	8 MB1 Doors - no Parcel Lockers	16-3/8"W x 37-1/2"H x 17"D	75 lbs.	\$525.00
-2P ^{1,2,3}	Stand-alone Parcel Lockers 2 (PL5)	16-3/8"W x 37-1/2"H x 17"D	65 lbs.	\$330.00

9 DOOR HIGH UNITS - 34" H (equivalent to 9 standard mailbox doors (MB1) high)

3709D-16 ^{1,2,3}	16 MB1 Doors - no Parcel Lockers	31-1/8"W x 34"H x 17"D	125 lbs.	\$965.00
3709D-10 ^{1,2,3}	10 MB1 Doors and one Parcel Locker (PL6)	31-1/8"W x 34"H x 17"D	115 lbs.	\$830.00
3709S-07 1,2,3	7 MB1 Doors - no Parcel Lockers	16-3/8"W x 34"H x 17"D	70 lbs.	\$470.00
3709S-02 ^{1,2,3}	2 MB1 Doors and one Parcel Locker (PL5)	16-3/8"W x 34"H x 17"D	60 lbs.	\$360.00

¹ Specify

3710S-



² Specify - front loading (FL) or rear loading (RL)

³ Specify - U.S.P.S. access or private access (order #3775 master commercial lock for private access on FL units and PL's)

mailboxes.com

gold

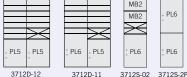
Fax 1.800.624.5299

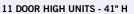


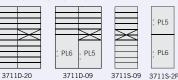
pages 14-15 and on-line

13

12 DOOR HIGH UNITS - 44-1/2" H MB2







10 DOOR HIGH UNITS - 37-1/2" H

			Х	
	\sim	PL5	PL5	
3710	D-18	3710	D-08	3710S-08

9 DOOR HIGH UNITS - 34" H



PHONE LOCKERS more 4C standard mailboxes available on

4C Standard Horizontal Mailboxes - continued on pages 16-19



ARCHITECT RESOURCES ON-LINE

visit: www.mailboxes.com/Architect-Resources

- AutoCAD Drawings
- Specifications
- Product Information
- Technical Drawings
- Installation Instructions
- Color Samples Request Form
- ADA Compliant Units Available 🔥 visit: www.mailboxes.com/ADA-4C-Mailboxes

4C STANDARD HORIZONTAL MAILBOXES - FRONT OR REAR LOADING - U.S.P.S. APPROVED

MODEL	DESCRIPTION	UNIT SIZE - FL and RL (includes trim)	WEIGHT	PRICE
8 DOOR HIGH	UNITS - 30-1/2" H (equivalent to 8 standard	mailbox doors (MB1) high)		
3708D-14 1,2,3	14 MB1 Doors - no Parcel Lockers	31-1/8" W x 30-1/2" H x 17" D	115 lbs.	\$855.00
3708D-09 1,2,3	9 MB1 Doors and one Parcel Locker (PL5)	31-1/8" W x 30-1/2" H x 17" D	95 lbs.	\$745.00
3708S-06 1,2,3	6 MB1 Doors - no Parcel Lockers	16-3/8"W x 30-1/2"H x 17"D	65 lbs.	\$415.00
3708S-01 1,2,3	1 MB1 Door and one Parcel Locker (PL5)	16-3/8"W x 30-1/2"H x 17"D	65 lbs.	\$305.00
3708D-04 1,2,3	4 MB2 Doors and one Parcel Locker (PL6)	31-1/8" W x 30-1/2" H x 17" D	95 lbs.	\$620.00

7 DOOR HIGH UNITS - 27" H (equivalent to 7 standard mailbox doors (MB1) high)

3707D-12 ^{1,2,3}	12 MB1 Doors - no Parcel Lockers	31-1/8"W x 27"H x 17"D	100 lbs.	\$745.00
3707D-06 1,2,3	6 MB1 Doors and one Parcel Locker (PL6)	31-1/8"W x 27"H x 17"D	90 lbs.	\$610.00
3707S-05 1,2,3	5 MB1 Doors - no Parcel Lockers	16-3/8"W x 27"H x 17"D	55 lbs.	\$360.00
3707S-1P 1,2,3	Stand-alone Parcel Locker (PL5)	16-3/8"W x 27"H x 17"D	50 lbs.	\$250.00
3707D-03 1,2,3	2 MB2 Doors, 1 MB3 Door, one Parcel Locker (PL5)	31-1/8"W x 27"H x 17"D	90 lbs.	\$530.00

6 DOOR HIGH UNITS - 23-1/2" H (equivalent to 6 standard mailbox doors (MB1) high)

3706D-10 ^{1,2,3}	10 MB1 Doors - no Parcel Lockers	31-1/8" W x 23-1/2" H x 17" D	90 lbs.	\$635.00
3706D-04 1,2,3	4 MB1 Doors and one Parcel Locker (PL6)	31-1/8" W x 23-1/2" H x 17" D	80 lbs.	\$500.00
3706S-04 1,2,3	4 MB1 Doors - no Parcel Lockers	16-3/8"W x 23-1/2"H x 17"D	50 lbs.	\$305.00
3706S-1P 1,2,3	Stand-alone Parcel Locker (PL6)	16-3/8"W x 23-1/2"H x 17"D	45 lbs.	\$195.00
3706D-02 1,2,3	2 MB2 Doors and one Parcel Locker (PL6)	31-1/8"W x 23-1/2"H x 17"D	80 lbs.	\$450.00

5 DOOR HIGH UNITS - 20" H (equivalent to 5 standard mailbox doors (MB1) high)

3705D-08 ^{1,2,3}	8 MB1 Doors - no Parcel Lockers	31-1/8" W x 20" H x 17" D	75 lbs.	\$525.00
3705D-03 1,2,3	3 MB1 Doors and one Parcel Locker (PL5)	31-1/8"W x 20"H x 17"D	65 lbs.	\$415.00
3705S-03 ^{1,2,3}	3 MB1 Doors - no Parcel Lockers	16-3/8"W x 20"H x 17"D	40 lbs.	\$250.00
3705S-1P 1,2,3	Stand-alone Parcel Locker (PL5)	16-3/8"W x 20"H x 17"D	30 lbs.	\$165.00
3705D-01 1,2,3	1 MB3 Door and one Parcel Locker (PL5)	31-1/8"W x 20"H x 17"D	45 lbs.	\$360.00

Volume Discount Pricing Available On-Line!

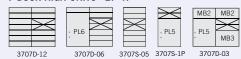


Phone 1.800.MAILBOX

mailboxes.com



7 DOOR HIGH UNITS - 27" H



6 DOOR HIGH UNITS - 23-1/2" H







Note: 3700 series 4C standard horizontal mailboxes and parcel lockers have been U.S.P.S. approved and meet the specifications of USPS-STD-4C. These units are required for new construction and major renovations.



4C CONFIGURATOR

		1		1		21		68		E 1		88		61
		1		68	•	æ		1	•			80		60
	•	3		H	•		•	1	•	•		89	•	
	•	•			•	æ	•) III		H	•	8	•	
	•	6	•		•		•		•	6	•		•	
	e (٥	•			28	•	æ		646		ø	•	100
56"	0 1	20		$\overline{}$		釰		$\overline{}$				$\overline{}$		\sim
Rough		00	ع			æ	بعز ا				عوا ا			
pening	•			9		8	•	8		æ	•			题
	•	-	•		•	30	•			66	•		•	-
	• (10	•	2	•	Ð	•	8	•	Ð	•	8	•	
	• 1		•		•	e	•		•	æ		ø		æ

- Line drawings with specific dimensions
- Options for larger doors and parcel lockers
- Options for sequential and custom engraving
- ADA layouts available



To configure your 4C mailbox project, visit: www.mailboxes.com/4C-Configurator

Our 4C configurator will help you determine the optimal number of mailboxes and parcel lockers based on your specific requirements. A clear and easy to read line drawing with rough opening dimensions will be provided.

ADA COMPLIANT UNITS*

			Ġ	10 DOOR HIGH UNITS - 37-1/2" H
4C STANDARD HORIZONTAL MAILBOXES - FROM MODEL DESCRIPTION	IT OR REAR LOADING - U.S.P.S. APPR UNIT SIZE - FL and RL (includes trim)	WEIGHT	PRICE	
10 DOOR HIGH UNITS - 37-1/2" H (equivalent to 10 stand	dard mailbox doors (MB1) high) 👌			· PL · PL · PL · PL
3710DA-10 ^{1,2,3} 10 MB1 Doors and 2 Parcel Lockers	31-1/8" W x 37-1/2" H x 17" D	130 lbs.	\$915.00	3710DA-10 3710DA-09 3710SA-04
3710DA-09 ^{1,2,3} 9 MB1 Doors and 2 Parcel Lockers	31-1/8" W x 37-1/2" H x 17" D	130 lbs.	\$885.00	3,100,10 3,100,00 3,100,00
3710D-08 ^{1,2,3} 8 MB1 Doors and 2 Parcel Lockers (PL5)	31-1/8" W x 37-1/2" H x 17" D	125 lbs.	\$855.00	PL5
3710D-07 ^{1,2,3} 7 MB1 Doors and 2 Parcel Lockers (PL5, PL6)	31-1/8" W x 37-1/2" H x 17" D	125 lbs.	\$830.00	
3710SA-04 ^{1,2,3} 4 MB1 Doors and 1 Parcel Locker	16-3/8" W x 37-1/2" H x 17" D	75 lbs.	\$445.00	• PL5 • PL5 • PL6 • PL5 • PL5
3710S-2P ^{1,2,3} Stand-alone Parcel Lockers 2 (PL5)	16-3/8"W x 37-1/2"H x 17"D	65 lbs.	\$330.00	3710D-08 3710D-07 3710S-2P
6 DOOR HIGH UNITS - 23-1/2" H (equivalent to 6 standard	d mailbox doors (MB1) high) 💍			
3706D-10 ^{1,2,3} 10 MB1 Doors - no Parcel Lockers	31-1/8" W x 23-1/2" H x 17" D	90 lbs.	\$665.00	6 DOOR HIGH UNITS - 23-1/2" H
3706D-04 ^{1,2,3} 4 MB1 Doors and one Parcel Locker (PL6)	31-1/8" W x 23-1/2" H x 17" D	80 lbs.	\$555.00	
3706S-04 ^{1,2,3} 4 MB1 Doors - no Parcel Lockers	16-3/8" W x 23-1/2" H x 17" D	50 lbs.	\$305.00	
5 DOOR HIGH UNITS - 20" H (equivalent to 5 standard ma	ailbox doors (MB1) high) 🔥			3706D-10 3706D-04 3706S-04
3705D-08 ^{1,2,3} 8 MB1 Doors - no Parcel Lockers	31-1/8" W x 20" H x 17" D	75 lbs.	\$525.00	5 DOOR HIGH UNITS - 20" H
3705D-03 ^{1,2,3} 3 MB1 Doors and one Parcel Locker (PL5)	31-1/8" W x 20" H x 17" D	65 lbs.	\$415.00	5 DOOR HIGH UNITS - 20 H
3705S-03 ^{1,2,3} 3 MB1 Doors - no Parcel Lockers	16-3/8"W x 20"H x 17"D	40 lbs.	\$250.00	
Mana ADA unite available apline at unus mailb				3705D-08 3705D-03 3705S-03
More ADA units available online at: www.mailb *All units meet ADA reach requirements when installed with the tenant locks in the to				ferrillener and least the 2011 above the finished floor
"An units meet ADA reach requirements when installed with the tenant locks in the to	p row of maliboxes no more than 48° above the limsh	ed noor and the bottor	TI OI LITE IOWESL TOW OI	mailboxes no less than 28° above the linished noor.
¹ Specify				
			\succ	OUTGOING MAIL COMPARTMENT (OM2)
aluminum bronze	gold sand	Istone	Noto: Mailbox /	units include a two (2) door high compartment for
² Specify - front loading (FL) or rear loading (RL)				units include a two (2) door nign compartment for ollocition that is labeled "Outgoing Mail".
³ Specify - U.S.P.S. access or private access (order #3775 master	er commercial lock for private access on FL unit	s and PL's)	5 5	

COMMERCIAL MAILBOXES

Phone 1.800.MAILBOX

mailboxes.com

Fax 1.800.624.5299



4C Custom Horizontal Mailboxes - continued on pages 18-19



4C CUSTOM HORIZONTAL MAILBOXES

Made of heavy duty aluminum and stainless steel hardware, Salsbury 3700 series 4C custom horizontal mailboxes and parcel lockers are U.S.P.S. approved and are available in configurations that are one door wide (single column) and two (2) doors wide (double column). Units include factory installed 3/4" W x 1/4" D trim and can be configured with a combination of four (4) mailbox door sizes and two (2) parcel locker door sizes to meet your custom requirements (please submit required layout). A compartment equivalent to two (2) 3-1/4" high standard MB1 doors must be reserved in each custom front loading mailbox unit for outgoing mail collection and the access door. 4C custom horizontal mailboxes feature a durable powder coated finish available in four (4) contemporary colors. Custom colors are available as an option upon request. 4C custom horizontal mailboxes are designed for indoor or outdoor use and are ideal for apartments, residential communities, commercial buildings and many other applications.

PARCEL LOCKERS *can be fully integrated into the 3700 series 4C custom horizontal mailbox units. A minimum of one parcel locker is required for every ten (10) tenant compartments. Parcel lockers are not required for installation sites with less than ten (10) tenant compartments.*

ORDERING A 4C CUSTOM HORIZONTAL UNIT

2

Following simple guidelines, custom units can be configured with a combination of varying sizes of mailbox doors and parcel locker doors.

Custom units can accommodate mailbox doors from 1 high (3-1/4") to 4 high (13-3/4") and parcel locker doors either 5 high (17-1/4") or 6 high (20-3/4"). Custom units are available for both front or rear loading applications.

Custom units are available in equivalent standard MB1 mailbox door heights of three (3) to fifteen (15) - see Note 2 at bottom right. The outgoing mail compartment / carrier access door (OM2) must be situated in the designated position. See the diagrams of our standard units on pages 12-15 for illustrations of the designated position of the outgoing mail compartment / access door (OM2) in their respective heights.

Single or double column units can be configured from a minimum of three (3) standard one high mailbox doors (MB1) to a maximum of fifteen (15) standard one high mailbox doors (MB1) including both mailboxes and parcel lockers. Mailboxes are only permitted in the top eleven (11) one high mailbox door (MB1) positions. Parcel lockers may be positioned anywhere. U.S.P.S. standard 4C requires a minimum of one parcel locker for every ten (10) tenant compartments. Parcel lockers are not required for installation sites with less than ten (10) tenant compartments.

mai boxes.com

Determine the number of openings required using MB1, MB2, MB3 and MB4 mailbox doors and PL5 and PL6 parcel locker doors.

> DOOR SIZES: MB1 - 13-1/4" W x 3-1/4" H MB2 - 13-1/4" W x 6-3/4" H MB3 - 13-1/4" W x 10-1/4" H MB4 - 13-1/4" W x 13-3/4" H

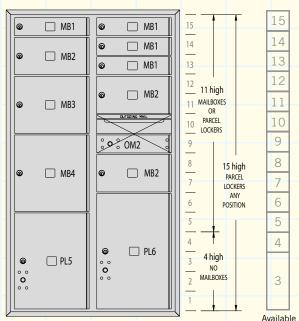
PL5 - 13-1/4" W x 17-1/4" H PL6 - 13-1/4" W x 20-3/4" H

Configure your requirements into a single or double column unit and into equivalent standard mailbox door heights of three (3) to fifteen (15). Specify front or rear loading. The outgoing mail compartment / access door (OM2) must be situated in the designated position. See the diagrams of our standard units on pages 12-15 for illustrations of the designated position of the outgoing mail compartment / access door (OM2) in their respective heights.

Contact us for rough opening dimensions and layout specifications.

Submit Required Layout and Options for a Price Quotation!

SAMPLE DOUBLE COLUMN FRONT LOADING UNIT



OVERALL UNIT SIZES

Unit Heights

Overall unit sizes are summarized on pages 12-15. Match the configuration you require to the standard unit height.

- Note 1: MB1 is the smallest mailbox door available. MB4 is the largest mailbox door available.
 - PL5 is the smallest parcel locker door available.
 - PL6 is the largest parcel locker door available.
- Note 2: We can customize the maximum height units (56-3/4" high) see page 12. Please contact our design engineers for layout, options and pricing.



Phone 1.800.MAILBOX

mailboxes.com







Custom rear loading single column unit displayed

Custom front loading double column unit displayed

DESIGN ASSISTANCE

Our design engineers are available to architects, specification writers and individuals involved in the design of mail distribution facilities, apartment complexes and commercial buildings. Visit the informative Architect Resources section of our website at www.mailboxes.com/Architect-Resources/ to download specifications and drawings. You can also submit required layout and options for a price quotation.

- Surface mounted and free-standing enclosures for 4C standard and custom horizontal mailboxes are available – see pages 20-23
- 4C standard and custom horizontal mailboxes can be mounted on pedestals – see pages 24-27

MODEL	DESCRIPTION			DOOR SIZE	WEIGHT	PRICE
MAILBOXES						
3700MB1 ^{1,2,3}	MB1 Door and 17" D Com	partment		13-1/4" W x 3-1/4" H	5 lbs.	\$65.00
3700MB2 ^{1,2,3}	MB2 Door and 17" D Com	partment		13-1/4" W x 6-3/4" H	10 lbs.	\$90.00
3700MB3 ^{1,2,3}	MB3 Door and 17" D Com	MB3 Door and 17" D Compartment		13-1/4" W x 10-1/4" H	15 lbs.	\$115.00
3700MB4 ^{1,2,3}	MB4 Door and 17" D Com	partment		13-1/4" W x 13-3/4" H	20 lbs.	\$140.00
37000M2 ^{1,2,3}	OM2 Outgoing Mail Compa	artment / Access Door*		13-1/4" W x 6-3/4" H	10 lbs.	\$90.00
PARCEL LOCKERS						
3700PL5 ^{1,2,3}	PL5 Parcel Locker and 17	" D Compartment		13-1/4" W x 17-1/4" H	25 lbs.	\$200.00
3700PL6 ^{1,2,3}	PL6 Parcel Locker and 17	" D Compartment		13-1/4" W x 20-3/4" H	30 lbs.	\$225.00
SPARE PARTS / OF	PTIONS					
3751 ¹	Door - MB1 replacement do	or and lock with (3) keys		13-1/4" W x 3-1/4" H	1 lb.	\$50.00
3752 ¹	Door - MB2 replacement do	or and lock with (3) keys		13-1/4'' W x 6-3/4'' H	2 lbs.	\$60.00
3753 ¹	Door - MB3 replacement do	Door - MB3 replacement door and lock with (3) keys		13-1/4" W x 10-1/4" H	2 lbs.	\$70.00
3754 ¹	Door - MB4 replacement do	Door - MB4 replacement door and lock with (3) keys			3 lbs.	\$80.00
3766	Custom finish - specify colo	r				add 15%
3767	Custom engraved placard - t	or 3700 series mailbox doors and pa	arcel lockers			\$3.00
3768	Custom engraved door - reg	ular - for 3700 series mailbox doors	and parcel lockers			\$5.00
3774	Custom engraved door - blac	ck filled - for 3700 series mailbox do	oors and parcel lockers			\$5.00
3775	Master commercial lock - fa	ctory installed if for private access -	for FL mailboxes and PL	's - with (2) keys		\$30.00
3776	Tenant parcel locker lock - v	vith (3) keys				\$40.00
3790	Lock - standard replacemen	t for 3700 series mailbox door - with	(3) keys			\$15.00
3799	Key blanks - for standard 3	700 series locks - box of (50)				\$35.00
¹ Specify				* The Outgoing Mail Compartn situated in the designated pos standard units on pages 12-15	ition. See the diagra	
_	luminum bronz	e gold	sandstone	Note: The price of 4C custom each mailbox door and compar		

² Specify - front loading (FL) or rear loading (RL)

³ Specify - U.S.P.S. access or private access (order #3775 master commercial lock for private access on FL units and PL's)

Note: The price of 4C custom horizontal mailboxes is the total of each mailbox door and compartment, parcel locker and outgoing mail compartment within a unit. Allow approximately 2-3 weeks production time for 4C custom horizontal mailboxes. For faster service, see pages 12-15 for 4C standard horizontal mailboxes.

Phone 1.800.MAILBOX

mailboxes.com

Fax 1.800.624.5299



4C Horizontal Mailbox Specifications & Options



• Manufactured by Salsbury Industries to USPS-STD-4C Specifications

- Required for New Construction
- ADA Compliant Units Available 5. visit www.mailboxes.com/ADA-4C-Mailboxes
- For Indoor or Outdoor Use

• Fully Integrated or Stand-Alone Parcel Lockers

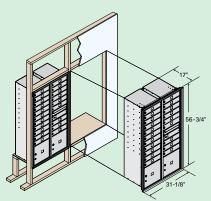
Note: U.S.P.S. standard 4C requires a minimum of one parcel locker for every ten (10) tenant compartments. Parcel lockers are not required for installation sites with less than ten (10) tenant compartments.

If Rear Loading: The front of the two (2) high outgoing mail compartment is comprised of two (2) fixed panels (no access door). The rear of the unit incorporates one or two (2) access door(s) with heavy duty latches and continuous hinges. Units available without rear access doors upon request.



SAMPLE INSTALLATION

Model displayed: (2) 3716D-20 Front Loading Units



Note: For U.S.P.S. serviced installations, the tenant locks in the top row of mailboxes must be no more than 67" above the finished floor and the bottom shelf of the lowest row of mailboxes must be no less than 28" above the finished floor. The U.S.P.S. master arrow lock must be a minimum of 36" and a maximum of 48" above the finished floor. The bottom shelf of parcel lockers must be at least 15" above the finished floor.

Surface mounted and free-standing enclosures for 4C standard and custom horizontal mailboxes are available – see pages 20-23 4C standard and custom horizontal mailboxes can be mounted on pedestals – see pages 24-27





If Front Loading: Units include one or two (2) master door(s) that swing(s) on continuous integral hinges. The two (2) high outgoing mail compartment includes the access door and cannot be used for mail distribution. The rear of the unit incorporates a solid rear cover.

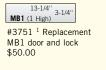


4C HORIZONTAL MAILBOX SPECIFICATIONS & OPTIONS

13-1/4

MAILBOX DOOR SIZES

Each aluminum door includes a heavy duty five (5) pin cylinder cam lock with a dust/rain shield and three (3) keys.





MB3 door and lock \$70.00

aluminum

PARCEL LOCKER DOOR SIZES

Parcel lockers offer tenants a convenient way to receive packages on site and are fit with a two (2) key security system.



bronze

MB2 (2 High) #3752 1 Replacement MB2 door and lock \$60.00 13-1/4

13-3/4

6-3/4'

MB4 (4 High)

#3754¹ Replacement MB4 door and lock \$80.00

FINISHES

The durable and corrosion resistant 4C units feature a durable powder coated finish available in aluminum, bronze, gold or sandstone. Custom finishes (#3766 - add 15% to unit price) are available as an option upon request.

DOOR IDENTIFICATION

Each 4C standard horizontal mailbox door has a 1" high number. The outgoing mail compartment is labeled "Outgoing Mail" and the parcel locker(s) are labeled with a "1P", "2P", etc. Custom identification systems are available as an option upon request.

CUSTOM ENGRAVED PLACARDS

1-3/4" W x 1-1/2" H custom engraved self-adhesive placards are available as an option upon request. (#3767 - \$3.00)

OUTGOING MAIL COMPARTMENTS

One compartment in each unit is labeled "Outgoing Mail" and includes a weather protection flap and a 10-3/4" W x 3/4" H mail slot.

- OPTIONS (for installations not serviced by the U.S.P.S.)
- Mail slots (#3769 \$3.00) Standard slot size: 10" W x 3/4" H Custom slot sizes are available upon request.
- Plexiglass window 1-1/8" W x 7/8" H (#3771 \$3.00) Outgoing mail slot plug kit (#3770 - \$35.00)

LOCKS

Each 4C mailbox door includes a heavy duty five (5) pin cylinder cam lock with a dust/rain shield and three (3) keys (2,000 different key changes). (#3790 - \$15.00)

- Additional keys per lock when ordering (#3798 \$3.00)
- Key blanks box of (50) (#3799 \$35.00)
- Custom lock installation cylinders provided by owner (for installations not serviced by the U.S.P.S.) (100) door minimum (#3793 - \$5.00 additional per door)

MASTER COMMERCIAL LOCK

Factory installed if for private access - for front loading mailboxes and parcel lockers - with (2) keys (#3775 - \$30.00)

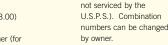


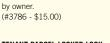
#3767



Ð

#3775







CUSTOM ENGRAVED DOORS

(#3768 - \$5.00)

(#3774 - \$5.00)

123

#3768

COMBINATION LOCK

Three (3) digit single dial

spring latch and automatic

throw-off (for installations

combination lock with

#3769

· Custom engraved door - regular

Custom engraved door – black filled



123

#3774

#3786



Phone 1.800.MAILBOX

gold

sandstone

- mailboxes.com
- Fax 1.800.624.5299



#3776

RESIDENTIAL

MAILBOXES

USTOM SIGNAGE

4C Horizontal Mailbox Enclosures - Surface Mounted



4C HORIZONTAL MAILBOX ENCLOSURES SURFACE MOUNTED

Made of heavy duty aluminum, Salsbury 3800 series 4C surface mounted mailbox enclosures are designed to easily mount Salsbury 3700 series U.S.P.S. approved and private access front loading 4C standard and custom horizontal mailboxes to a wall. Surface mounted enclosures can accommodate each of the Salsbury 3700 series horizontal mailbox heights in both one door wide (single column) and two (2) doors wide (double column). Mailboxes are sold separately - see pages 12-17. Surface mounted mailbox enclosures feature a durable powder coated finish available in four (4) contemporary colors that match the color of the 4C horizontal mailboxes. 4C standard and custom horizontal mailboxes easily fit into the fully assembled enclosures with mounting hardware (included). Surface mounted mailbox enclosures provide a convenient means of installing 4C standard and custom horizontal mailboxes in locations where walls are not deep enough for a recessed mounted installation. Designed for indoor and outdoor use, surface mounted mailbox enclosures are ideal for apartments, condominiums, commercial buildings, offices and many other applications.

Surface Mounted Enclosures come Fully Assembled

• Designed for Indoor or Outdoor Use

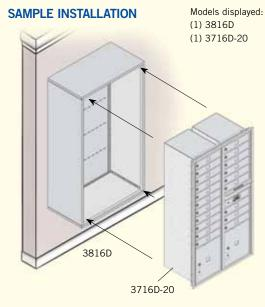
	DESCRIPTION	UNIT SIZE	WEIGHT	PRICE
MODEL		UNIT SIZE	WEIGHT	PRICE
FOR MAXIMUM F	IEIGHT 4C MAILBOXES			
3816D ¹	Surface mounted enclosure for 3716D 4C Mailboxes	32-1/4" W x 57-7/8" H x 17-1/2" D	50 lbs.	\$525.00
3816S ¹	Surface mounted enclosure for 3716S 4C Mailboxes	17-1/2" W x 57-7/8" H x 17-1/2" D	40 lbs.	\$450.00
FOR 15 DOOR H	IGH 4C MAILBOXES			
3815D ¹	Surface mounted enclosure for 3715D 4C Mailboxes	32-1/4" W x 56-1/8" H x 17-1/2" D	50 lbs.	\$525.00
3815S ¹	Surface mounted enclosure for 3715S 4C Mailboxes	17-1/2" W x 56-1/8" H x 17-1/2" D	40 lbs.	\$450.00
FOR 14 DOOR H	IGH 4C MAILBOXES			
3814D 1	Surface mounted enclosure for 3714D 4C Mailboxes	32-1/4" W x 52-5/8" H x 17-1/2" D	45 lbs.	\$500.00
3814S ¹	Surface mounted enclosure for 3714S 4C Mailboxes	17-1/2" W x 52-5/8" H x 17-1/2" D	35 lbs.	\$425.00
FOR 13 DOOR H	IGH 4C MAILBOXES			
3813D 1	Surface mounted enclosure for 3713D 4C Mailboxes	32-1/4" W x 49-1/8" H x 17-1/2" D	45 lbs.	\$500.00
3813S ¹	Surface mounted enclosure for 3713S 4C Mailboxes	17-1/2" W x 49-1/8" H x 17-1/2" D	35 lbs.	\$425.00
FOR 12 DOOR H	IGH 4C MAILBOXES			
3812D ¹	Surface mounted enclosure for 3712D 4C Mailboxes	32-1/4" W x 45-5/8" H x 17-1/2" D	40 lbs.	\$475.00
3812S ¹	Surface mounted enclosure for 3712S 4C Mailboxes	17-1/2" W x 45-5/8" H x 17-1/2" D	30 lbs.	\$400.00
FOR 11 DOOR H	IGH 4C MAILBOXES			
3811D ¹	Surface mounted enclosure for 3711D 4C Mailboxes	32-1/4" W x 42-1/8" H x 17-1/2" D	40 lbs.	\$475.00
3811S ¹	Surface mounted enclosure for 3711S 4C Mailboxes	17-1/2" W x 42-1/8" H x 17-1/2" D	30 lbs.	\$400.00
FOR 10 DOOR H	IGH 4C MAILBOXES			
3810D 1	Surface mounted enclosure for 3710D 4C Mailboxes	32-1/4" W x 38-5/8" H x 17-1/2" D	35 lbs.	\$450.00
3810S ¹	Surface mounted enclosure for 3710S 4C Mailboxes	17-1/2" W x 38-5/8" H x 17-1/2" D	25 lbs.	\$375.00

Volume Discount Pricing Available On-Line





order mailboxes separately - see pages 12-17



Note: For U.S.P.S. serviced installations, the tenant locks in the top row of mailboxes must be no more than 67" above the finished floor and the bottom shelf of the lowest row of mailboxes must be no less than 28" above the finished floor. The U.S.P.S. master arrow lock must be a minimum of 36" and a maximum of 48" above the finished floor. The bottom shelf of parcel lockers must be at least 15" above the finished floor.

4C HORIZONTAL	MAILBOX ENCLOSURES - SURFACE MOUNTED			
MODEL	DESCRIPTION	UNIT SIZE	WEIGHT	PRICE
FOR 9 DOOR HIGH 4	C MAILBOXES			
3809D 1	Surface mounted enclosure for 3709D 4C Mailboxes	32-1/4" W x 35-1/8" H x 17-1/2" D	35 lbs.	\$450.00
3809S 1	Surface mounted enclosure for 3709S 4C Mailboxes	17-1/2" W x 35-1/8" H x 17-1/2" D	25 lbs.	\$375.00
FOR 8 DOOR HIGH 4	C MAILBOXES			
3808D 1	Surface mounted enclosure for 3708D 4C Mailboxes	32-1/4" W x 31-5/8" H x 17-1/2" D	30 lbs.	\$450.00
3808S 1	Surface mounted enclosure for 3708S 4C Mailboxes	17-1/2" W x 31-5/8" H x 17-1/2" D	20 lbs.	\$375.00
FOR 7 DOOR HIGH 4	C MAILBOXES			
3807D 1	Surface mounted enclosure for 3707D 4C Mailboxes	32-1/4" W x 28-1/8" H x 17-1/2" D	30 lbs.	\$425.00
3807S 1	Surface mounted enclosure for 3707S 4C Mailboxes	17-1/2" W x 28-1/8" H x 17-1/2" D	20 lbs.	\$350.00
FOR 6 DOOR HIGH 4	C MAILBOXES			
3806D 1	Surface mounted enclosure for 3706D 4C Mailboxes	32-1/4" W x 24-5/8" H x 17-1/2" D	25 lbs.	\$425.00
3806S ¹	Surface mounted enclosure for 3706S 4C Mailboxes	17-1/2" W x 24-5/8" H x 17-1/2" D	15 lbs.	\$350.00
FOR 5 DOOR HIGH 4	C MAILBOXES			
3805D 1	Surface mounted enclosure for 3705D 4C Mailboxes	32-1/4" W x 21-1/8" H x 17-1/2" D	25 lbs.	\$400.00
3805S ¹	Surface mounted enclosure for 3705S 4C Mailboxes	17-1/2" W x 21-1/8" H x 17-1/2" D	15 lbs.	\$325.00
FOR 4 DOOR HIGH 4	C MAILBOXES			
3804D 1	Surface mounted enclosure for 3704D 4C Mailboxes	32-1/4" W x 17-5/8" H x 17-1/2" D	20 lbs.	\$400.00
3804S 1	Surface mounted enclosure for 3704S 4C Mailboxes	17-1/2" W x 17-5/8" H x 17-1/2" D	10 lbs.	\$325.00
¹ Specify			ALL ALUMINU CONSTRUCTI	IM .
	aluminum bronze	gold sandstone		

Phone 1.800.MAILBOX

mailboxes.com

Fax 1.800.624.5299



CUSTOM SIGNAGE

CELL PHONE LOCKERS

4C Horizontal Mailbox Enclosures - Free-Standing



#3916D free-standing mailbox enclosure with front loading 4C mailbox unit (#3716D-20 - see page 12) in aluminum finish displayed

4C HORIZONTAL MAILBOX ENCLOSURES FREE-STANDING

Made of heavy duty aluminum, Salsbury 3900 series 4C free-standing mailbox enclosures are designed to accommodate Salsbury 3700 series U.S.P.S. approved and private access front loading 4C standard and custom horizontal mailboxes. Free-standing mailbox enclosures mount to the ground and can accommodate each of the Salsbury 3700 series horizontal mailbox heights in both one door wide (single column) and two (2) doors wide (double column). Mailboxes are sold separately see pages 12-17. Free-standing mailbox enclosures feature a durable powder coated finish available in four (4) contemporary colors that match the color of the 4C horizontal mailboxes. 4C standard and custom horizontal mailboxes easily fit into the fully assembled enclosures with mounting hardware (included). Free-standing mailbox enclosures provide a convenient means of installing 4C standard and custom horizontal mailboxes in locations where a wall mounting application is not desired or available. Designed for indoor and outdoor use, freestanding mailbox enclosures are ideal for apartments, condominiums, commercial buildings, offices and many other applications.

- Free-Standing Enclosures come Fully Assembled •
- Designed for Indoor or Outdoor Use

MODEL	DESCRIPTION	UNIT SIZE	WEIGHT	PRICE
FOR MAXIMUN	HEIGHT 4C MAILBOXES			
3916D ¹	Free-Standing enclosure for 3716D 4C Mailboxes	32-1/4" W x 72" H x 19" D	90 lbs.	\$700.00
3916S ¹	Free-Standing enclosure for 3716S 4C Mailboxes	17-1/2"W x 72"H x 19"D	65 lbs.	\$600.00
FOR 15 DOOR	HIGH 4C MAILBOXES			
3915D ¹	Free-Standing enclosure for 3715D 4C Mailboxes	32-1/4" W x 72" H x 19" D	90 lbs.	\$700.00
3915S ¹	Free-Standing enclosure for 3715S 4C Mailboxes	17-1/2"W x 72"H x 19"D	65 lbs.	\$600.00
FOR 14 DOOR	HIGH 4C MAILBOXES			
3914D ¹	Free-Standing enclosure for 3714D 4C Mailboxes	32-1/4" W x 69-1/4" H x 19" D	85 lbs.	\$700.00
3914S ¹	Free-Standing enclosure for 3714S 4C Mailboxes	17-1/2"W x 69-1/4"H x 19"D	60 lbs.	\$600.00
FOR 13 DOOR	HIGH 4C MAILBOXES			
3913D ¹	Free-Standing enclosure for 3713D 4C Mailboxes	32-1/4" W x 69-1/4" H x 19" D	85 lbs.	\$675.00
3913S ¹	Free-Standing enclosure for 3713S 4C Mailboxes	17-1/2"W x 69-1/4"H x 19"D	60 lbs.	\$575.00
FOR 12 DOOR	HIGH 4C MAILBOXES			
3912D ¹	Free-Standing enclosure for 3712D 4C Mailboxes	32-1/4" W x 69-1/4" H x 19" D	85 lbs.	\$675.00
3912S ¹	Free-Standing enclosure for 3712S 4C Mailboxes	17-1/2"W x 69-1/4"H x 19"D	60 lbs.	\$575.00
FOR 11 DOOR	HIGH 4C MAILBOXES			
3911D ¹	Free-Standing enclosure for 3711D 4C Mailboxes	32-1/4" W x 69-1/4" H x 19" D	85 lbs.	\$675.00
3911S ¹	Free-Standing enclosure for 3711S 4C Mailboxes	17-1/2"W x 69-1/4"H x 19"D	60 lbs.	\$575.00
FOR 10 DOOR	HIGH 4C MAILBOXES			
3910D ¹	Free-Standing enclosure for 3710D 4C Mailboxes	32-1/4" W x 65-3/4" H x 19" D	80 lbs.	\$650.00
3910S ¹	Free-Standing enclosure for 3710S 4C Mailboxes	17-1/2"W x 65-3/4"H x 19"D	55 lbs.	\$550.00
	Volume Discount	Pricing Available On-Line!		







order mailboxes separately - see pages 12-17

4C HORIZON	ITAL MAILBOX ENCLOSURES - FREE-STAI	NDING		
MODEL	DESCRIPTION	UNIT SIZE	WEIGHT	PRICE
FOR 9 DOOR H	IGH 4C MAILBOXES			
3909D 1	Free-Standing enclosure for 3709D 4C Mailbo	xes 32-1/4" W x 62-1/4" H x 19" D	75 lbs.	\$650.00
3909S ¹	Free-Standing enclosure for 3709S 4C Mailbo	xes 17-1/2" W x 62-1/4" H x 19" D	50 lbs.	\$550.00
FOR 8 DOOR H	IGH 4C MAILBOXES			
3908D 1	Free-Standing enclosure for 3708D 4C Mailbo	xes 32-1/4" W x 58-3/4" H x 19" D	70 lbs.	\$650.00
3908S 1	Free-Standing enclosure for 3708S 4C Mailbo	xes 17-1/2" W x 58-3/4" H x 19" D	45 lbs.	\$550.00
FOR 7 DOOR H	IGH 4C MAILBOXES			
3907D ¹	Free-Standing enclosure for 3707D 4C Mailbo	xes 32-1/4" W x 55-1/4" H x 19" D	65 lbs.	\$625.00
3907S ¹	Free-Standing enclosure for 3707S 4C Mailbo	xes 17-1/2" W x 55-1/4" H x 19" D	40 lbs.	\$525.00
FOR 6 DOOR H	IGH 4C MAILBOXES			
3906D ¹	Free-Standing enclosure for 3706D 4C Mailbo	xes 32-1/4" W x 55-1/4" H x 19" D	65 lbs.	\$625.00
3906S ¹	Free-Standing enclosure for 3706S 4C Mailbo	xes 17-1/2" W x 55-1/4" H x 19" D	40 lbs.	\$525.00
FOR 5 DOOR H	IGH 4C MAILBOXES			
3905D 1	Free-Standing enclosure for 3705D 4C Mailbo	xes 32-1/4" W x 48-1/4" H x 19" D	60 lbs.	\$600.00
3905S ¹	Free-Standing enclosure for 3705S 4C Mailbo	xes 17-1/2" W x 48-1/4" H x 19" D	35 lbs.	\$500.00
FOR 4 DOOR H	IGH 4C MAILBOXES			
3904D 1	Free-Standing enclosure for 3704D 4C Mailbo	xes 32-1/4" W x 48-1/4" H x 19" D	55 lbs.	\$600.00
3904S ¹	Free-Standing enclosure for 3704S 4C Mailbo	xes 17-1/2" W x 48-1/4" H x 19" D	30 lbs.	\$500.00
¹ Specify			ALL ALUMI CONSTRUC	NUM
	aluminum bronze	gold sandstone		



Note: It is recommended that all free-standing enclosures be wall and/or floor anchored.

3716D-20

3916D

Phone 1.800.MAILBOX

mailboxes.com

Fax 1.800.624.5299

